Momentum Picks



New recommendations											
Date	Scrip	I-Direct Code	Action	Initiation Range	Target	Stoploss	Duration				
25-Apr-24	Nifty (Current Month Future)	NIFTY	Buy	22300-22332	22366/22418.0	22264.00	Intraday				
25-Apr-24	National Aluminium	NATALU	Buy	187-188	189.8	186.20	Intraday				
25-Apr-24	Petronet LNG	PETLNG	Buy	297-298	301.0	295.80	Intraday				
23-Apr-24	GMDC	GUJMI	Buy	406-414	442.0	394.00	14 Days				
23-Apr-24	Ircon International		Buy	234-240	257.0	227.00	14 Days				
Intraday & Docit	ional recommendations for stocks	are in Cach coame	nt								

Intraday & Positional recommendations for stocks are in Cash segment

Open recommende	ations						
Date	Scrip	I-Direct Code	Action	Initiation Range	Target	Stoploss	Duration
18-Apr-24	Graphite	CAREVE	Buy	672-684	738.0	652.00	14 Days
23-Apr-24	Nocil	NOCIL	Buy	<mark>26</mark> 6-272	290.0	259.00	14 Days

April 25, 2024

Open Recommendations For Instant stock ideas: SUBSCRIBE to mobile notification on ICICIdirect Mobile app...

Research Analysts

Dharmesh Shah dharmesh.shah@icicisecurities.com Nitin Kunte nitin.kunte@icicisecurities.com Ninad Tamhanekar, CMT ninad.tamhanekar@icicisecurities.com Vinayak Parmar vinayak.parmar@icicisecurities.com

Gladiator Sta	ocks
	Action
Jindal Steel&power	Buy
NTPC	Buy
Oil	Buy
Duration: 3	3 Months

Click here to know more...



Technical Outlook

Day that was...

Equity benchmark inched upward over fourth consecutive session supported by buoyant global cues. Nifty settled the session at 22402, up 34 points. The market breadth remained in favour of advances with A/D ratio of 1.6:1 as Nifty midcap, small cap gained ~0.4%, each. Sectorally, metal, healthcare stocks were outlier while IT stocks extended breather

Technical Outlook:

- The Nifty started the session on a positive note and recorded high of 22476. However, index pared most of initial gains owing to fag end profit booking. The daily price action formed a doji like candle, indicating breather after recent up move amid volatility. In the process, Nifty Small cap index endured its northbound journey and recorded fresh All Time High.
- Going ahead, we maintain our positive bias and expect Nifty to challenge the life high of 22775 in coming month. In the process, we expect Nifty to hold the key support of 22000. Thus, buying dips would be the prudent strategy to adopt amid progression of Q4 earnings
- Structually, key observation has been that, Nifty's two corrections since January 2024 has been 5% each and even last week index maintained this price behaviour, by recovering post 5% correction from life highs and also held lower band of past three-month rising channel, despite geopolitical worries
- Going ahead, bouts of volatility amid geo-political tensions, earnings and elections may not be ruled out. However, investors should not panic, rather continue to invest in good companies during episodes of volatility. We reiterate our structurally positive stance, as we have seen in the past that once anxiety around such events settles down, markets tend to resume their primary up trend
- Formation of higher peak and trough makes us confident to revise support base at 22000 is based on confluence of:
- a) 61.8% retracement of recent up move 21778-22447
- b) 20 days EMA is placed at 22140



ICICI Securities Ltd. | Retail Equity Research

Domestic Indices

Indices	Close	1 Day Chg	% Cho						
SENSEX Index	73852.94	114.49	0.16						
NIFTY Index	22402.40	34.40	0.15						
Nifty Futures	22414.70	43.65	0.20						
BSE500 Index	32716.27	126.77	0.39						
Midcap Index	16574.70	372.53	0.92						
Small cap Inde	46858.60	366.39	0.79						
GIFT Nifty	22354.00	-60.70	-0.27						
* Gift Nifty at 7:30 am									

Nifty Technical PictureIntradayShort termTrend←↑Support22300-2225022000Resistance22390-224402277520 day EMA22318200 day20840EMA

Action	Buy
Price Range	22300-22332
Target	22366/22418.0
Stoploss	22264.00

Sectors in focus (Intraday) :

Nifty Future Intraday Reco.

Positive: BFSI, Capital goods, PSU, Metal, Infra



Technical Outlook

Day that was:

The Nifty Bank index maintained its winning streak for fourth session led by private banking stocks. Nifty Bank index closed the session at 48189, up 0.45% or 218 points

Technical Outlook:

- Index commenced the session on positive note and then gained further ground to in morning hour, followed by a sideways choppy trade for rest of the session as prior weeks high around 48200 levels proved hurdle amid monthly expiry session. Price action for the day formed an inside bar indicating breather after 1700 points in preceding three sessions
- In the coming couple of sessions, slow down in upward momentum may not be ruled out as index is likely to undergo retracement of recent gains and consolidate. However, such retracement would offer incremental buying opportunity as eventually we expect index to take out 48200 levels and head towards life highs of 49000 mark. PSU banks and NBFCs would be in focus amid earnings
- Key observation has been that index has held 100-day ema for third time since February 2024 and maintained its rhythm of higher bottom indicating improving price structure
- Structurally, index is undergoing a retracement of past couple of months rally and would help prices to come out of over bought readings.
- We revise key immediate support for Index at 46900 as it is confluence of:
 - Value of rising 100-day ema
 - 80% retracement of past three day gains
 - Key trend line connecting swing lows of Jan,feb and march 2024



BankNifty			
Indices	Close	Change	Change%
BankNifty	48189	218.55	0.46

BankNifty T	BankNifty Technical Picture								
	Intraday	Short term							
Trend	↔	1							
Support	47950-47820	46900							
Resistance	48220-48360	49000							
20 day EMA		47742							
200 day		45666							
EMA									

Bank Nifty Future Intraday Reco.

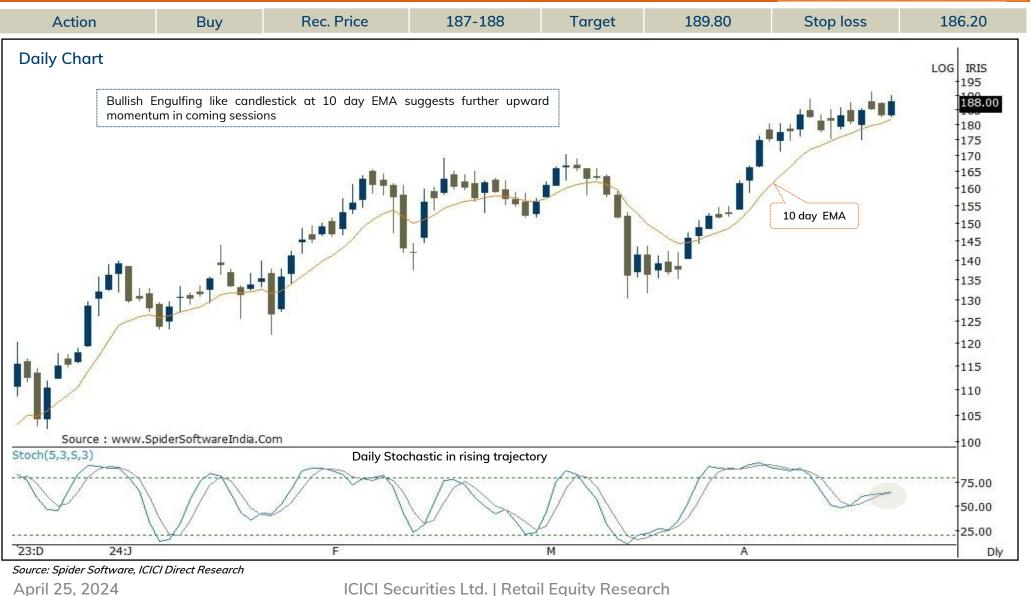
Action	Buy
Price Range	47880-47942
Target	48192
Stoploss	47770

Source: Bloomberg, Spider, ICICI Direct Research April 25, 2024

National Aluminium(NATALU)

Duration: Intraday





Petronet (PETLNG)

Duration: Intraday



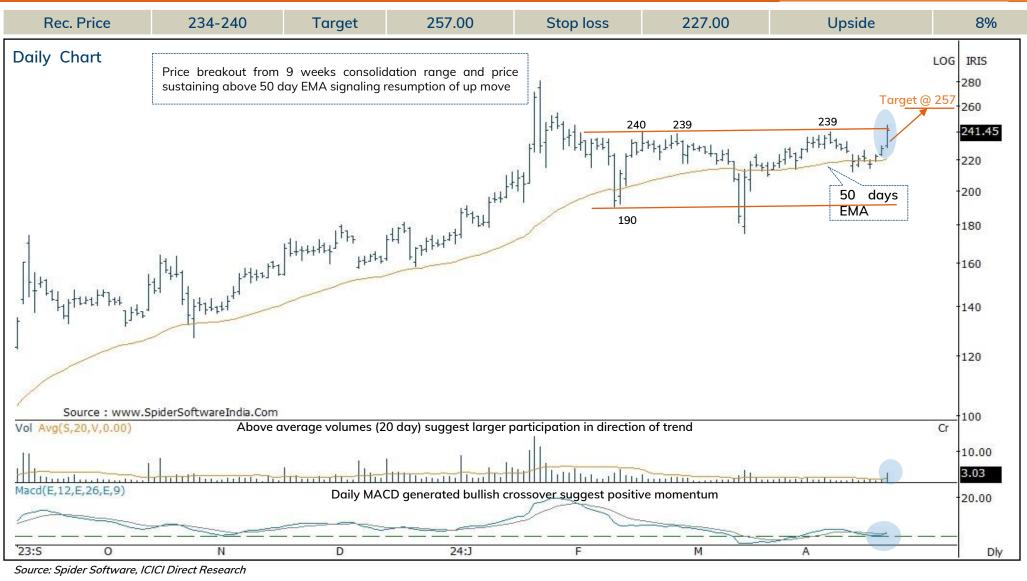


Ircon International (IRCINT)

April 25, 2024

Duration: 14 Days

Recommended on I-click to gain on 24th April 2024 at 15:04



ICICI Securities Ltd. | Retail Equity Research

Research

GMDC (GUJMI)

Research

Recommended on I-click to gain on 24th April 2024 at 12:50

Duration: 14 Days

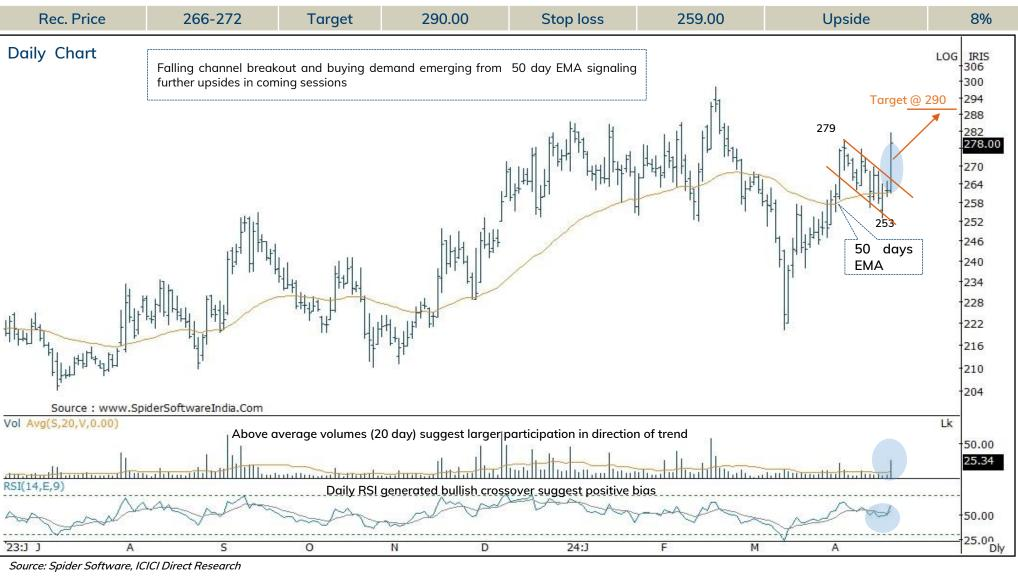


Nocil(NOCIL)

Picici direct Research

Recommended on I-click to gain on 23rd April 2024 at 14:13

Duration: 14 Days



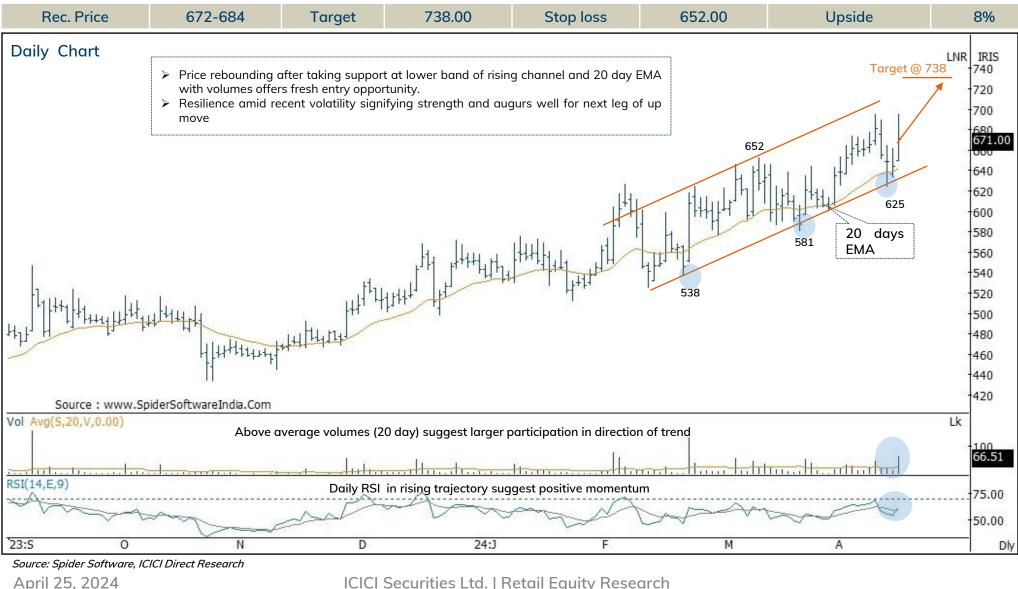
April 25, 2024

Graphite (CAREVE)

Duration: 14 Days

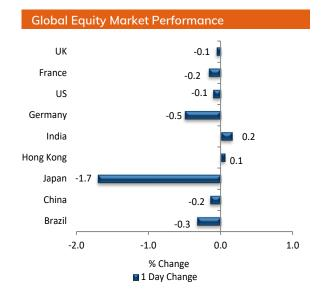


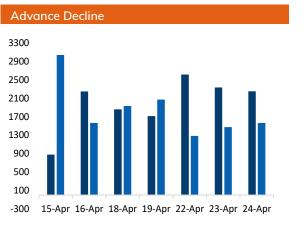
Recommended on I-click to gain on 18th April 2024 at 11:54



Market Activity Report

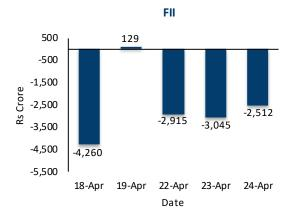




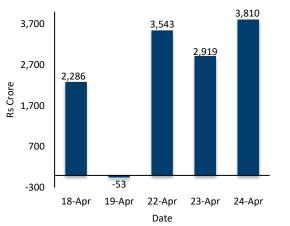


Advances Declines

Source: Bloomberg, Investing, BSE,NSE,ICICI Direct Research April 25, 2024 Fund Flow activity of last 5 session(Provisional data)









Scrip Name	Trend	Close	S1	S2	S3	R1	R2	R3
NIFTY 50	Positive	22402.4	22366	22329	22273	22458	22513	22550
S&P BSE SENSEX INDEX	Positive	73852.94	73720	73588	73387	74053	74254	74386
NIFTY BANK	Neutral	48189	48064	47938	47846	48281	48373	48499
NIFTY 50 FUTURES	Positive	22420	22372	22324	22266	22478	22536	22584
NIFTY BANK FUTURES	Neutral	48190	48047	47905	47811	48284	48379	48521
AARTI INDUS LTD	Positive	747.9	740	733	724	755	764	771
ABB INDIA LTD	Neutral	6343.85	6303	6261	6221	6384	6423	6465
ABBOTT INDIA LTD	Negative	25452.55	25250	25047	24738	25762	26071	26275
ABCAPITAL	Positive	216.3	212	209	202	222	229	232
ACC LTD	Positive	2556.4	2490	2425	2383	2597	2639	2704
ADANI ENTERPRISE	Negative	3043.55	3026	3009	2978	3074	3105	3122
ADANI PORTS AND	Negative	1320.5	1315	1309	1300	1330	1339	1345
ADITYA BIRLA FAS	Neutral	259.95	255	250	241	269	278	283
ALKEM LABORATORI	Neutral	4720.95	4688	4655	4620	4757	4793	4826
AMBUJA CEMENTS	Positive	644.45	637	630	626	649	654	661
APOLLO HOSPITALS	Positive	6283.35	6210	6136	6085	6334	6384	6458
APOLLO TYRES LTD	Neutral	486.55	484	481	478	489	493	495
ASHOK LEYLAND	Positive	177.6	176	173	172	180	181	184
ASIAN PAINTS LTD	Positive	2867.75	2857	2847	2834	2880	2893	2903
ASTRAL LTD	Positive	1988.85	1967	1944	1930	2004	2018	2041
ATUL LTD	Neutral	5902.45	5868	5833	5775	5962	6019	6055
AU SMALL FINANCE	Neutral	618.95	608	598	591	625	632	641
AUROBINDO PHARMA	Positive	1084.05	1077	1071	1061	1093	1103	1109
AXIS BANK LTD	Positive	1063.25	1057	1050	1044	1070	1076	1083
BAJAJ AUTO LTD	Neutral	8697.1	8629	8560	8440	8818	8938	9007
BAJAJ FINANCE LT	Positive	7329.15	7247	7164	7077	7416	7502	7585
BAJAJ FINSERV LT	Neutral	1630.35	1615	1601	1584	1646	1663	1677
BALCHI	Positive	388.05	381	373	368	394	399	407
BALKRISHNA INDS	Negative	2332.7	2312	2292	2273	2351	2370	2390
BANDHAN BANK LTD	Positive	183.85	183	182	180	185	186	187
BANK OF BARODA	Negative	259.1	258	257	255	262	263	265

Source: Bloomberg, ICICI Direct Research April 25, 2024



BERGER PAINTS Positive 506.7 506 504 502 510 512 514 BHARAT ELECTRON Neutral 236.5 235 232 230 240 242 245 BHARAT FORGE CO Neutral 1222 1211 1199 1189 1233 1243 1255 BHARAT HEAVY ELE Positive 264.05 261 256 253 268 270 275 BHARAT PETROL Positive 1336.4 1328 1321 1308 1348 1361 1369 BIOCON LTD Negative 289.6 283 275 269 297 303 310 BIRASOFT LTD Positive 658.45 653 648 640 666 674 679 BOSCH LTD Positive 28858 28590 28321 27841 29340 29820 30089 CAN FIN HOMES Negative 743.85 732 700 701 763 782 795 <	Scrip Name	Trend	Close	S1	S2	S3	R1	R2	R3
BHARAT ELECTRON Neutral 236.5 232 230 240 242 245 BHARAT FORGE CO Neutral 1222 1211 1199 1189 1233 1243 1255 BHARAT HEAVY ELE Positive 264.05 261 256 253 268 270 275 BHARAT HEAVY ELE Positive 1336.4 1328 1321 1308 1348 1361 1369 BHARAT SURVEY 289.6 283 275 269 297 303 310 BICOON LTD Negative 289.6 283 27841 29340 29820 30089 BRITANNIA INDS Neutral 4828.95 4794 4758 4735 4853 4876 4912 CAN FIN HOMES Negative 743.85 732 720 701 763 782 795 CANARA BANK Positive 102.2 387 373 364 411 421 435 CHALAMDALAMIN Po	BATA INDIA LTD	Positive	1362.95	1355	1348	1341	1369	1376	1383
BHARAT FORGE CO Neutral 1222 1211 1199 1189 1233 1243 1255 BHARAT HEAVY ELE Positive 264.05 261 256 253 268 270 275 BHART HEAVY ELE Positive 593.35 591 588 584 598 602 605 BHART INTEL Positive 1336.4 1328 1321 1308 1348 1361 1369 BIOCON LTD Negative 289.6 283 275 269 297 303 300 BIRLASOFT LTD Positive 658.45 653 648 640 666 674 679 BOSCH LTD Positive 2888 28590 28321 27841 29340 29820 30089 BRITANNIA INDS Neutral 4828.95 4794 4758 4735 4853 4876 4912 CAN FIN HOMES Negative 596.95 593 590 583 602 608 611 <td>BERGER PAINTS</td> <td>Positive</td> <td>506.7</td> <td>506</td> <td>504</td> <td>502</td> <td>510</td> <td>512</td> <td>514</td>	BERGER PAINTS	Positive	506.7	506	504	502	510	512	514
BHARAT HEAVY ELE Positive 264.05 261 256 253 268 270 275 BHARAT PETROL Positive 593.35 591 588 584 598 602 605 BHARAT PETROL Positive 1336.4 1328 1321 1308 1348 1361 1369 BIOCON LTD Negative 283.6 283 275 269 297 303 310 BIRLASOFT LTD Positive 658.45 653 648 640 666 674 679 BOSCH LTD Positive 28590 28321 27841 29340 29820 30089 BRITANNIA INDS Neutral 4828.95 4794 4758 4735 4853 4876 4912 CAN FIN HOMES Negative 743.85 732 720 701 763 782 795 CANARA BANK Positive 168.8 1149 1112 1185 1202 12222 CIPLA LTD </td <td>BHARAT ELECTRON</td> <td>Neutral</td> <td>236.5</td> <td>235</td> <td>232</td> <td>230</td> <td>240</td> <td>242</td> <td>245</td>	BHARAT ELECTRON	Neutral	236.5	235	232	230	240	242	245
BHARAT PETROL Positive 593.35 591 588 584 598 602 605 BHARTI AIRTEL Positive 1336.4 1328 1321 1308 1348 1361 1369 BIOCON LTD Negative 289.6 283 275 269 297 303 310 BIRLASOFT LTD Positive 658.45 653 648 640 666 674 679 BOSCH LTD Positive 28858 28590 28321 27841 29340 29820 30089 BRITANNIA INDS Neutral 4828.95 4794 4758 4735 4853 4876 4912 CAN FIN HOMES Negative 743.85 732 720 701 763 782 795 CANARA BANK Positive 108.8 1149 1128 1112 1185 1202 1222 1222 1222 1222 1222 1222 1222 1222 1227 141 433 <	BHARAT FORGE CO	Neutral	1222	1211	1199	1189	1233	1243	1255
BHARTI AIRTEL Positive 1336.4 1328 1321 1308 1348 1361 1369 BIOCON LTD Negative 289.6 283 275 269 297 303 310 BIRLASOFT LTD Positive 658.45 653 648 640 666 674 679 BOSCH LTD Positive 28858 2850 28321 27841 29340 29820 30089 BRITANNIA INDS Neutral 482.95 4794 4735 4853 4876 4912 CAN FIN HOMES Negative 733.85 732 720 701 763 782 795 CANARA BANK Positive 1168.8 1149 1128 1112 1185 1202 1222 CIPLA LTD Neutral 1398.2 1366 1334 1316 1416 1434 1466 CITY UNON BANK Positive 155.5 154 153 157 158 159 COAL INDIA LT	BHARAT HEAVY ELE	Positive	264.05	261	256	253	268	270	275
BIOCON LTD Negative 289.6 283 275 269 297 303 310 BIRLASOFT LTD Positive 658.45 653 648 640 666 674 679 BOSCH LTD Positive 28858 28590 28321 27841 29340 29820 30089 BRITANNIA INDS Neutral 4828.95 4794 4758 4735 4853 4876 4912 CAN FIN HOMES Negative 743.85 732 720 701 763 782 795 CANARA BANK Positive 596.95 593 590 583 602 608 611 CHAMANDALAM IN Positive 1168.8 1149 1128 1112 1185 1202 1222 CIPLA LTD Neutral 1398.2 1366 1334 1316 1416 1434 1466 CITV UNION BANK Positive 155.5 154 153 157 158 159	BHARAT PETROL	Positive	593.35	591	588	584	598	602	605
BIRLASOFT LTD Positive 658.45 653 648 640 666 674 679 BOSCH LTD Positive 28858 28590 28321 27841 29340 29820 30089 BRITANNA INDS Neutral 4828.95 4794 4758 4735 4853 4876 4912 CAN FIN HOMES Negative 743.85 732 720 701 763 782 795 CANARA BANK Positive 596.95 593 590 583 602 608 611 CHAMBAL FERTILIS Positive 1168.8 1149 1128 1112 1185 1202 1222 CIPLA LTD Neutral 1398.2 1366 1334 1316 1416 1434 1466 CITY UNION BANK Positive 155.5 155 154 153 157 158 159 COAL INDIA LTD Positive 2748 2697 2646 2617 2777 2806 285	BHARTI AIRTEL	Positive	1336.4	1328	1321	1308	1348	1361	1369
BOSCH LTD Positive 28858 28590 28321 27841 29340 29820 30089 BRITANNIA INDS Neutral 4828.95 4794 4758 4735 4853 4876 4912 CAN FIN HOMES Negative 743.85 732 720 701 763 782 795 CANARA BANK Positive 596.95 593 590 583 602 608 611 CHAMBAL FERTILIS Positive 402.2 387 373 364 411 421 435 CHOLAMANDALAM IN Positive 1168.8 1149 1128 1112 1185 1202 1222 CIPLA LTD Neutral 1398.2 1366 1334 1316 1416 1434 1466 COTI VINION BANK Positive 155.5 154 153 157 158 159 COAL INDIA LTD Positive 5192.65 5163 5133 5081 5245 5297 5277 <td>BIOCON LTD</td> <td>Negative</td> <td>289.6</td> <td>283</td> <td>275</td> <td>269</td> <td>297</td> <td>303</td> <td>310</td>	BIOCON LTD	Negative	289.6	283	275	269	297	303	310
BRITANNIA INDS Neutral 4828.95 4794 4758 4735 4853 4876 4912 CAN FIN HOMES Negative 743.85 732 720 701 763 782 795 CANARA BANK Positive 596.95 593 590 583 602 608 611 CHAMBAL FERTILIS Positive 402.2 387 373 364 411 421 435 CHOLAMANDALAM IN Positive 1168.8 1149 1128 1112 1185 1202 1222 CIPLA LTD Neutral 1398.2 1366 1334 1316 1416 1434 1466 CITY UNION BANK Positive 155.5 155 154 153 157 158 159 COAL INDIA LTD Positive 5192.65 5163 5133 5081 5245 5297 5327 COLGATE PALMOLIV Positive 2748 2697 2646 2617 2777 2806 <	BIRLASOFT LTD	Positive	658.45	653	648	640	666	674	679
CAN FIN HOMESNegative743.85732720701763782795CANARA BANKPositive596.95593590583602608611CHAMBAL FERTILISPositive402.2387373364411421435CHOLAMANDALAM INPositive1168.8114911281112118512021222CIPLA LTDNeutral1398.2136613341316141614341466CITY UNION BANKPositive155.5155154153157158159COAL INDIA LTDPositive443.85441437434449453456COFORGE LTDPositive5192.65516351335081524552975327COLGATE PALMOLIVPositive2748269726462617277728062857CONTAINER CORPPositive973.059569379279849951013COROMANDEL INTERNeutral1087.75107810691053110311191128CUMMINS INDIAPositive3244.3319731493116327833113360DABUR INDIA LTDPositive509.45508506505510512513DALMIA BHARAT LTPositive1962.8192818931863199320232058DEEPAK NITRITENeutral2399.3237123412314 <td>BOSCHLTD</td> <td>Positive</td> <td>28858</td> <td>28590</td> <td>28321</td> <td>27841</td> <td>29340</td> <td>29820</td> <td>30089</td>	BOSCHLTD	Positive	28858	28590	28321	27841	29340	29820	30089
CANARA BANKPositive596.95593590583602608611CHAMBAL FERTILISPositive402.2387373364411421435CHOLAMANDALAM INPositive1168.8114911281112118512021222CIPLA LTDNeutral1398.2136613341316141614341466CITY UNION BANKPositive155.5155154153157158159COAL INDIA LTDPositive443.85441437434449453456COFORGE LTDPositive5192.65516351335081524552975327COLGATE PALMOLIVPositive2748269726462617277728062857CONTAINER CORPPositive973.059569379279849951013COROMANDEL INTERNeutral1087.75107810691053110311191128CUMMINS INDIAPositive3244.3319731493116327833113360DABUR INDIA LTDPositive509.45508506505510512513DALMIA BHARAT LTPositive1962.8192818931863199320232058DEEPAK NITRITENeutral2399.3237123412314242724552484DIVI LABS LTDPositive3813.83778374337	BRITANNIA INDS	Neutral	4828.95	4794	4758	4735	4853	4876	4912
CHAMBAL FERTILIS Positive 402.2 387 373 364 411 421 435 CHOLAMANDALAM IN Positive 1168.8 1149 1128 1112 1185 1202 1222 CIPLA LTD Neutral 1398.2 1366 1334 1316 1416 1434 1466 CITY UNION BANK Positive 155.5 155 154 153 157 158 159 COAL INDIA LTD Positive 443.85 441 437 434 449 453 456 COFORGE LTD Positive 5192.65 5163 5133 5081 5245 5297 5327 COLGATE PALMOLIV Positive 2748 2697 2646 2617 2777 2806 2857 CONTAINER CORP Positive 973.05 956 937 927 984 995 1013 COROMANDEL INTER Neutral 1087.75 1078 1069 1053 1103 1119	CAN FIN HOMES	Negative	743.85	732	720	701	763	782	795
CHOLAMANDALAM IN CIPLA LTDPositive1168.8114911281112118512021222CIPLA LTDNeutral1398.2136613341316141614341466CITY UNION BANKPositive155.5155154153157158159COAL INDIA LTDPositive443.85441437434449453456COFORGE LTDPositive5192.65516351335081524552975327COLGATE PALMOLIVPositive2748269726462617277728062857CONTAINER CORPPositive973.059569379279849951013COROMANDEL INTERNeutral1087.75107810691053110311191128CROM GREAVES CONNeutral311.9309306303315318321CUMMINS INDIAPositive509.45508506505510512513DALMIA BHARAT LTPositive1962.8192818931863199320232058DEEPAK NITRITENeutral2399.3237123412314242724552484DIVI LABS LTDPositive3813.8377837433720383638593895DIXON TECHNOLOGINegative8145.75788076157455830584658730DLF LTDPositive893.5886	CANARA BANK	Positive	596.95	593	590	583	602	608	611
CIPLA LTDNeutral1398.2136613341316141614341466CITY UNION BANKPositive155.5155154153157158159COAL INDIA LTDPositive443.85441437434449453456COFORGE LTDPositive5192.65516351335081524552975327COLGATE PALMOLIVPositive2748269726462617277728062857CONTAINER CORPPositive973.059569379279849951013COROMANDEL INTERNeutral1087.75107810691053110311191128CROM GREAVES CONNeutral311.9309306303315318321CUMMINS INDIAPositive509.45508506505510512513DALMIA BHARAT LTPositive1962.8192818931863199320232058DEEPAK NITRITENeutral2399.3237123412314242724552484DIVI LABS LTDPositive3813.8377837433720383638593895DIXON TECHNOLOGINegative8145.75788076157455830584658730DLF LTDPositive893.5886879873899905911	CHAMBAL FERTILIS	Positive	402.2	387	373	364	411	421	435
CITY UNION BANKPositive155.5155154153157158159COAL INDIA LTDPositive443.85441437434449453456COFORGE LTDPositive5192.65516351335081524552975327COLGATE PALMOLIVPositive2748269726462617277728062857CONTAINER CORPPositive973.059569379279849951013COROMANDEL INTERNeutral1087.75107810691053110311191128CROM GREAVES CONNeutral311.9309306303315318321CUMMINS INDIAPositive509.45508506505510512513DABUR INDIA LTDPositive1962.8192818931863199320232058DEEPAK NITRITENeutral2399.3237123412314242724552484DIVI LABS LTDPositive3813.8377837433720383638593895DIXON TECHNOLOGINegative8145.75788076157455830584658730DLF LTDPositive893.5886879873899905911	CHOLAMANDALAM IN	Positive	1168.8	1149	1128	1112	1185	1202	1222
COAL INDIA LTDPositive443.85441437434449453456COFORGE LTDPositive5192.65516351335081524552975327COLGATE PALMOLIVPositive2748269726462617277728062857CONTAINER CORPPositive973.059569379279849951013COROMANDEL INTERNeutral1087.75107810691053110311191128CROM GREAVES CONNeutral311.9309306303315318321CUMMINS INDIAPositive509.45508506505510512513DABUR INDIA LTDPositive1962.8192818931863199320232058DEEPAK NITRITENeutral2399.3237123412314242724552484DIVI LABS LTDPositive3813.8377837433720383638593895DIXON TECHNOLOGINegative8145.75788076157455830584658730DLF LTDPositive893.5886879873899905911	CIPLA LTD	Neutral	1398.2	1366	1334	1316	1416	1434	1466
COFORGE LTDPositive5192.65516351335081524552975327COLGATE PALMOLIVPositive2748269726462617277728062857CONTAINER CORPPositive973.059569379279849951013COROMANDEL INTERNeutral1087.75107810691053110311191128CROM GREAVES CONNeutral311.9309306303315318321CUMMINS INDIAPositive3244.3319731493116327833113360DABUR INDIA LTDPositive509.45508506505510512513DALMIA BHARAT LTPositive1962.8192818931863199320232058DEEPAK NITRITENeutral2399.3237123412314242724552484DIVI LABS LTDPositive3813.8377837433720383638593895DIXON TECHNOLOGINegative8145.75788076157455830584658730DLF LTDPositive893.5886879873899905911	CITY UNION BANK	Positive	155.5	155	154	153	157	158	159
COLGATE PALMOLIVPositive2748269726462617277728062857CONTAINER CORPPositive973.059569379279849951013COROMANDEL INTERNeutral1087.75107810691053110311191128CROM GREAVES CONNeutral311.9309306303315318321CUMMINS INDIAPositive3244.3319731493116327833113360DABUR INDIA LTDPositive509.45508506505510512513DALMIA BHARAT LTPositive1962.8192818931863199320232058DEEPAK NITRITENeutral2399.3237123412314242724552484DIVI LABS LTDPositive3813.8377837433720383638593895DLF LTDPositive893.5886879873899905911	COAL INDIA LTD	Positive	443.85	441	437	434	449	453	456
CONTAINER CORPPositive973.059569379279849951013COROMANDEL INTERNeutral1087.75107810691053110311191128CROM GREAVES CONNeutral311.9309306303315318321CUMMINS INDIAPositive3244.3319731493116327833113360DABUR INDIA LTDPositive509.45508506505510512513DALMIA BHARAT LTPositive1962.8192818931863199320232058DEEPAK NITRITENeutral2399.3237123412314242724552484DIVI LABS LTDPositive3813.8377837433720383638593895DIXON TECHNOLOGINegative8145.75788076157455830584658730DLF LTDPositive893.5886879873899905911	COFORGE LTD	Positive	5192.65	5163	5133	5081	5245	5297	5327
COROMANDEL INTERNeutral1087.75107810691053110311191128CROM GREAVES CONNeutral311.9309306303315318321CUMMINS INDIAPositive3244.3319731493116327833113360DABUR INDIA LTDPositive509.45508506505510512513DALMIA BHARAT LTPositive1962.8192818931863199320232058DEEPAK NITRITENeutral2399.3237123412314242724552484DIVI LABS LTDPositive3813.8377837433720383638593895DIXON TECHNOLOGINegative8145.75788076157455830584658730DLF LTDPositive893.5886879873899905911	COLGATE PALMOLIV	Positive	2748	2697	2646	2617	2777	2806	2857
CROM GREAVES CONNeutral311.9309306303315318321CUMMINS INDIAPositive3244.3319731493116327833113360DABUR INDIA LTDPositive509.45508506505510512513DALMIA BHARAT LTPositive1962.8192818931863199320232058DEEPAK NITRITENeutral2399.3237123412314242724552484DIVI LABS LTDPositive3813.8377837433720383638593895DIXON TECHNOLOGINegative8145.75788076157455830584658730DLF LTDPositive893.5886879873899905911	CONTAINER CORP	Positive	973.05	956	937	927	984	995	1013
CUMMINS INDIAPositive3244.3319731493116327833113360DABUR INDIA LTDPositive509.45508506505510512513DALMIA BHARAT LTPositive1962.8192818931863199320232058DEEPAK NITRITENeutral2399.3237123412314242724552484DIVI LABS LTDPositive3813.8377837433720383638593895DIXON TECHNOLOGINegative8145.75788076157455830584658730DLF LTDPositive893.5886879873899905911	COROMANDEL INTER	Neutral	1087.75	1078	1069	1053	1103	1119	1128
DABUR INDIA LTD Positive 509.45 508 506 505 510 512 513 DALMIA BHARAT LT Positive 1962.8 1928 1893 1863 1993 2023 2058 DEEPAK NITRITE Neutral 2399.3 2371 2341 2314 2427 2455 2484 DIVI LABS LTD Positive 3813.8 3778 3743 3720 3836 3859 3895 DIXON TECHNOLOGI Negative 8145.75 7880 7615 7455 8305 8465 8730 DLF LTD Positive 893.5 886 879 873 899 905 911	CROM GREAVES CON	Neutral	311.9	309	306	303	315	318	321
DALMIA BHARAT LT Positive 1962.8 1928 1893 1863 1993 2023 2058 DEEPAK NITRITE Neutral 2399.3 2371 2341 2314 2427 2455 2484 DIVI LABS LTD Positive 3813.8 3778 3743 3720 3836 3859 3895 DIXON TECHNOLOGI Negative 8145.75 7880 7615 7455 8305 8465 8730 DLF LTD Positive 893.5 886 879 873 899 905 911	CUMMINS INDIA	Positive	3244.3	3197	3149	3116	3278	3311	3360
DEEPAK NITRITE Neutral 2399.3 2371 2341 2314 2427 2455 2484 DIVI LABS LTD Positive 3813.8 3778 3743 3720 3836 3859 3895 DIXON TECHNOLOGI Negative 8145.75 7880 7615 7455 8305 8465 8730 DLF LTD Positive 893.5 886 879 873 899 905 911	DABUR INDIA LTD	Positive	509.45	508	506	505	510	512	513
DIVI LABS LTD Positive 3813.8 3778 3743 3720 3836 3859 3895 DIXON TECHNOLOGI Negative 8145.75 7880 7615 7455 8305 8465 8730 DLF LTD Positive 893.5 886 879 873 899 905 911	DALMIA BHARAT LT	Positive	1962.8	1928	1893	1863	1993	2023	2058
DIXON TECHNOLOGI Negative 8145.75 7880 7615 7455 8305 8465 8730 DLF LTD Positive 893.5 886 879 873 899 905 911	DEEPAK NITRITE	Neutral	2399.3	2371	2341	2314	2427	2455	2484
DLF LTD Positive 893.5 886 879 873 899 905 911	DIVI LABS LTD	Positive	3813.8	3778	3743	3720	3836	3859	3895
	DIXON TECHNOLOGI	Negative	8145.75	7880	7615	7455	8305	8465	8730
	DLF LTD	Positive	893.5	886	879	873	899	905	911
DR LAL PATHLABS Positive 2345 2280 2214 21/9 2381 2416 2481	DR LAL PATHLABS	Positive	2345	2280	2214	2179	2381	2416	2481



Scrip Name	Trend	Close	S1	S2	S3	R1	R2	R3
DR REDDY'S LABS	Negative	5950.8	5917	5882	5843	5991	6030	6065
EICHER MOTORS	Positive	4530.7	4506	4482	4450	4563	4596	4620
ESCORTS KUBOTA L	Positive	3250.65	3212	3174	3152	3272	3294	3332
EXIDE INDUS LTD	Negative	444.55	439	433	424	455	464	470
FED BANK LTD	Neutral	153.6	154	153	152	155	156	157
GAIL INDIA LTD	Positive	207.4	201	195	192	211	215	220
GLENMARK PHARMA	Positive	1070.95	1045	1019	1004	1087	1101	1128
GMR AIRPORTS INF	Positive	82.45	83	82	81	84	84	85
GNFC	Positive	711	699	686	676	722	732	745
GODREJ CONSUMER	Neutral	1212.8	1185	1158	1140	1230	1248	1275
GODREJ PROPERTIE	Neutral	2551.35	2532	2513	2496	2568	2585	2604
GRANULES INDIA	Positive	418.1	414	409	405	422	427	431
GRASIM INDS LTD	Positive	2337.75	2320	2301	2268	2371	2403	2422
GUJARAT GAS LTD	Neutral	544.05	539	536	531	547	552	555
HAVELLS INDIA	Positive	1568.1	1551	1534	1520	1582	1596	1613
HCL TECH LTD	Neutral	1479.25	1471	1463	1450	1492	1505	1512
HDFC ASSET MANAG	Negative	3660.4	3617	3573	3548	3686	3711	3755
HDFC BANK LTD	Neutral	1511.7	1506	1501	1494	1519	1527	1532
HDFC LIFE INSURA	Negative	594.2	591	588	583	599	604	607
HERO MOTOCORP LT	Positive	4393.35	4351	4308	4280	4421	4448	4491
HINDALCO INDS	Neutral	636.1	616	598	587	645	656	674
HINDUSTAN AERONA	Positive	3946.7	3840	3733	3653	4028	4108	4215
HINDUSTAN COPPER	Positive	379.65	374	368	364	384	388	394
HINDUSTAN PETRO	Negative	487.4	482	475	471	493	497	504
HINDUSTAN UNILEV	Negative	2260.25	2248	2235	2225	2270	2281	2293
IDFC	Neutral	124.2	124	123	123	126	127	128
IDFC FIRST BANK	Neutral	83.35	82	82	81	83	84	84
INDIA CEMENTS	Positive	227.6	223	220	216	231	236	239
INDIAMART INTERM	Positive	2637	2614	2591	2560	2668	2699	2723
INDIAN ENERGY EX	Positive	153.85	153	151	149	156	157	159

Source: Bloomberg, ICICI Direct Research April 25, 2024



INDIAN RAILWAY C Positive 1025.35 1018 1012 1007 1029 1034 10440 INDRAPRASTHA GAS Positive 453.05 449 447 443 466 459 467 INDUS TOWERS LTD Negative 348.35 336 325 359 370 376 INDUSIND BANK Negative 1474.65 1465 1444 14185 1495 1500 INFO EDGE Positive 5875.85 5835 5793 5758 5912 5947 5990 INFO EDGE Positive 1347.25 1326 1304 1289 1363 1378 1400 IPCA LABS LTD Positive 1347.25 1326 1304 1289 1363 1378 1400 ITC LTD Positive 4175.25 4139 4103 4059 4218 4261 4299 JWBLANT FOODWOR Positive 142.8 1819 1794 1781 1856 1870 1899 <tr< th=""><th>Scrip Name</th><th>Trend</th><th>Close</th><th>S1</th><th>S2</th><th>S3</th><th>R1</th><th>R2</th><th>R3</th></tr<>	Scrip Name	Trend	Close	S1	S2	S3	R1	R2	R3
INDRAPRASTHA GAS Positive 453.05 449 447 443 456 459 466 INDUS TOWERS LTD Negative 348.35 342 336 325 359 370 376 INDUSIND BANK Negative 1474.65 1454 1444 1485 1495 1506 INFO EDGE Positive 5875.85 55793 5758 5912 5947 5990 INFOS SLTD Negative 1430.75 1424 1417 1406 1441 1451 1456 INFERGLOBE AVIAT Positive 3742.2 3710 3677 3648 3771 3799 3832 IPCA LABS LTD Positive 1347.25 1326 1304 1289 1363 1378 1400 ITC LTD Positive 428.9 427 425 430 432 433 JWBLASTELL AP Positive 4175.25 4139 4103 4059 4218 4261 4297 JSW STEEL LTD <td>INDIAN OIL CORP</td> <td>Negative</td> <td>168.75</td> <td>167</td> <td>166</td> <td>164</td> <td>170</td> <td>172</td> <td>174</td>	INDIAN OIL CORP	Negative	168.75	167	166	164	170	172	174
INDUS TOWERS LTD Negative 348.35 342 336 325 359 370 376 INDUSIND BANK Negative 1474.65 1465 1454 1444 1485 1495 1506 INFO EDCE Positive 5875.85 5835 5793 5758 5912 5947 5990 INFOSYS LTD Negative 1430.75 1424 1417 1406 1441 1451 1456 INTERGLOBE AVIAT Positive 3742.2 3710 3677 3648 3771 3799 3833 IPCA LABS LTD Positive 1347.25 1326 1304 1289 1363 1378 1400 ITC LTD Positive 428.9 427 427 425 430 432 433 JSW STEEL LTD Positive 882.7 860 837 824 896 909 932 JUBILANT FOODWOR Positive 1842.8 1819 1794 1781 1856 1870	INDIAN RAILWAY C	Positive	1025.35	1018	1012	1007	1029	1034	1040
INDUSIND BANK Negative 1474.65 1465 1454 1444 1485 1495 1506 INFO EDGE Positive 5875.85 5835 5793 5758 5912 5947 5990 INFO EDGE Positive 1430.75 1424 1417 1406 1441 14151 1456 INTERGLOBE AVIAT Positive 3742.2 3710 3648 3771 3799 3832 IPCA LABS LTD Positive 1347.25 1326 1304 1289 1363 1437 1400 ITC LTD Positive 428.9 427 427 425 430 432 432 JNDAL STEEL & P Positive 4175.25 4139 4059 4218 4261 4297 JSW STEEL LTD Positive 440.15 439 437 434 445 448 455 KCTAK MAHINDRA Positive 1842.8 1819 1794 1781 1856 1867 1894	INDRAPRASTHA GAS	Positive	453.05	449	447	443	456	459	462
INFO EDGE Positive 5875.85 5835 5793 5758 5912 5947 5990 INFOSYS LTD Negative 1430.75 1424 1417 1406 1441 1451 1455 INTERCLOBE AVIAT Positive 3742.2 3710 3677 3648 3771 3799 3832 IPCA LABS LTD Positive 1326 1304 1289 1363 1378 1400 ITC LTD Positive 428.9 427 427 425 430 432 433 JINDAL STEEL & P Positive 4175.25 4139 4103 4059 4218 4261 4297 JSW STEEL LTD Positive 482.7 860 837 824 896 909 933 JUBLANT FOODWOR Positive 1842.8 1819 1794 1781 1856 1870 1897 LAT FINANCE HOLD Positive 166.8 165 163 161 168 171 177	INDUS TOWERS LTD	Negative	348.35	342	336	325	359	370	376
INFOSYS LTD Negative 1430.75 1424 1417 1406 1441 1451 1455 INTERGLOBE AVIAT Positive 3742.2 3710 3677 3648 3771 3799 3832 IPCA LABS LTD Positive 1347.25 1326 1304 1289 1363 1378 1400 ITC LTD Positive 428.9 427 427 425 430 432 432 JINDAL STEEL & P Positive 4175.25 4139 4103 4059 4218 4261 4297 JSW STEEL LTD Positive 882.7 860 837 824 896 909 932 JUBILANT FOODWOR Positive 1842.8 1819 1741 1781 1856 1870 1894 L&T FICHNOLOGY S Positive 166.8 165 163 161 168 171 177 L&T FICHNOLOGY S Positive 5245.2 5200 5155 5119 5281 5317	INDUSIND BANK	Negative	1474.65	1465	1454	1444	1485	1495	1506
INTERGLOBE AVIAT Positive 3742.2 3710 3677 3648 3771 3799 3832 IPCA LABS LTD Positive 1347.25 1326 1304 1289 1363 1378 1400 ITC LTD Positive 428.9 427 427 425 430 432 433 JINDAL STEEL & P Positive 936.5 918 898 884 951 964 996 JK CEMENTS LTD Positive 4175.25 4139 4103 4059 4218 4261 4297 JSW STEEL LTD Positive 882.7 860 837 824 896 909 933 JUBILANT FOODWOR Positive 1842.8 1819 1794 1781 1856 1870 1894 L& TECHNOLOGY S Positive 1842.8 1819 1794 1781 1856 1870 1894 LAR TRINANCE HOLD Positive 166.8 165 163 161 168 171	INFO EDGE	Positive	5875.85	5835	5793	5758	5912	5947	5990
IPCA LABS LTD Positive 1347.25 1326 1304 1289 1363 1378 1400 ITC LTD Positive 428.9 427 427 425 430 432 432 JINDAL STEEL & P Positive 936.5 918 898 884 951 964 984 JK CEMENTS LTD Positive 4175.25 4139 4103 4059 4218 4261 4297 JSW STEEL LTD Positive 440.15 439 437 434 445 448 450 KOTAK MAHINDRA Positive 1842.8 1819 1794 1781 1856 1870 1894 L&T FICHNOLOGY S Positive 166.8 165 163 161 168 171 177 L&T TECHNOLOGY S Positive 3634.85 3605 3576 3551 3659 3684 3713 LARSEN & TOUBRO Positive 673.45 669 664 657 680 687 <t< td=""><td>INFOSYS LTD</td><td>Negative</td><td>1430.75</td><td>1424</td><td>1417</td><td>1406</td><td>1441</td><td>1451</td><td>1458</td></t<>	INFOSYS LTD	Negative	1430.75	1424	1417	1406	1441	1451	1458
ITC LTD Positive 428.9 427 427 425 430 432 433 JINDAL STEEL & P Positive 936.5 918 898 884 951 964 984 JK CEMENTS LTD Positive 4175.25 4139 4103 4059 4218 4261 4297 JSW STEEL LTD Positive 882.7 860 837 824 896 909 933 JUBILANT FOODWOR Positive 440.15 439 437 434 445 448 456 KOTAK MAHINDRA Positive 1842.8 1819 1794 1781 1856 1870 1894 L&T FICHNOLOGY S Positive 166.8 165 163 161 168 171 177 LAT SECNAGO Positive 3634.85 3605 3576 3551 3659 3684 3713 LARSEN & TOUBRO Positive 673.45 669 664 657 680 687 697 LUFINUSTREE LTD Negative 1580 1559 1537 1516 16	INTERGLOBE AVIAT	Positive	3742.2	3710	3677	3648	3771	3799	3832
JINDAL STEEL & P JK CEMENTS LTDPositive936.5918898884951964984JK CEMENTS LTDPositive4175.25413941034059421842614297JSW STEEL LTDPositive882.7860837824896909932JUBILANT FOODWORPositive440.15439437434445448450KOTAK MAHINDRAPositive1842.8181917941781185618701894L&T FINANCE HOLDPositive166.8165163161168171177L&T FICHNOLOGY SPositive5245.2520051555119528153175367LARSEN & TOUBROPositive3634.85360535763551365936843713LAURUS LABS LTDNeutral434.4432429426437441443LIC HOUSING FINPositive673.45669664657680687697LUPIN LTDNegative1580155915371516160316251644M&M FIN SERVICESNeutral257.95255252247262268270MAHANAGAR GAS LTPositive192.45192190189195196198MAHINDRA & MAHINNegative2058.4520432029200520812115517MARUTI SUZUKI INPositive192.45192<	IPCA LABS LTD	Positive	1347.25	1326	1304	1289	1363	1378	1400
JK CEMENTS LTD Positive 4175.25 4139 4103 4059 4218 4261 4267 JSW STEEL LTD Positive 882.7 860 837 824 896 909 932 JUBILANT FOODWOR Positive 440.15 439 437 434 445 448 450 KOTAK MAHINDRA Positive 1842.8 1819 1794 1781 1856 1870 1894 L&T FINANCE HOLD Positive 166.8 165 163 161 168 171 177 L&T FINANCE HOLD Positive 5245.2 5200 5155 5119 5281 5317 5367 LARSEN & TOUBRO Positive 3634.85 3605 3576 3551 3659 3684 3713 LAURUS LABS LTD Neutral 434.4 432 429 426 437 441 443 LIC HOUSING FIN Positive 673.45 669 664 657 680 687 692 LUPIN LTD Negative 1580 1537 1516	ITC LTD	Positive	428.9	427	427	425	430	432	432
JSW STEEL LTDPositive882.7860837824896909932JUBILANT FOODWORPositive440.15439437434445448450KOTAK MAHINDRAPositive1842.8181917941781185618701894L&T FINANCE HOLDPositive166.8165163161168171172L&T FICHNOLOGY SPositive5245.2520051555119528153175362LARSEN & TOUBROPositive3634.85360535763551365936843713LAURUS LABS LTDNeutral434.4432429426437441443LIC HOUSING FINPositive673.45669664657680687692LUPIN LTDNegative1580155915371516160316251644M&M FIN SERVICESNeutral257.95255252247262268270MAHANAGAR GAS LTPositive1422.35140513881378143214421455MAHINDRA & MAHINNegative2058.45204320292005208121052115MARICO LTDNeutral509.3507505502512515517MARUTI SUZUKI INPositive12944.05128721279912698130461314713220MAX FINANCIAL SENegative1030.7510171002	JINDAL STEEL & P	Positive	936.5	918	898	884	951	964	984
JUBILANT FOODWORPositive440.15439437434445448450KOTAK MAHINDRAPositive1842.8181917941781185618701894L&T FINANCE HOLDPositive166.8165163161168171172L&T TECHNOLOGY SPositive5245.2520051555119528153175362LARSEN & TOUBROPositive3634.85360535763551365936843713LAURUS LABS LTDNeutral434.4432429426437441443LIC HOUSING FINPositive673.45669664657680687692LTIMINDTREE LTDPositive1580155915371516160316251644M&M FIN SERVICESNeutral257.95255252247262268270MAHANAGAR GAS LTPositive1422.35140513881378143214421459MAHINDRA & MAHINNegative2058.45204320292005208121052119MANAPPURAM FINANPositive192.45192190189195196198MARICO LTDNeutral509.3507505502512515517MARUTI SUZUKI INPositive12944.05128721279912698130461314713220MAX FINANCIAL SENegative1030.751017 <td>JK CEMENTS LTD</td> <td>Positive</td> <td>4175.25</td> <td>4139</td> <td>4103</td> <td>4059</td> <td>4218</td> <td>4261</td> <td>4297</td>	JK CEMENTS LTD	Positive	4175.25	4139	4103	4059	4218	4261	4297
KOTAK MAHINDRAPositive1842.8181917941781185618701894L&T FINANCE HOLDPositive166.8165163161168171172L&T TECHNOLOGY SPositive5245.2520051555119528153175362LARSEN & TOUBROPositive3634.85360535763551365936843713LAURUS LABS LTDNeutral434.4432429426437441443LIC HOUSING FINPositive673.45669664657680687692LTIMINDTREE LTDPositive4726.8470646854661475047754795LUPIN LTDNegative1580155915371516160316251646M&M FIN SERVICESNeutral257.95255252247262268270MAHANAGAR GAS LTPositive1422.35140513881378143214421455MAHINDRA & MAHINNegative2058.45204320292005208121052115MANAPPURAM FINANPositive192.45192190189195196192MARUTI SUZUKI INPositive12944.0512872127912698130461314713220MAX FINANCIAL SENegative1030.7510171002978105610801094	JSW STEEL LTD	Positive	882.7	860	837	824	896	909	932
L&T FINANCE HOLDPositive166.8165163161168171172L&T TECHNOLOGY SPositive5245.2520051555119528153175362LARSEN & TOUBROPositive3634.85360535763551365936843713LAURUS LABS LTDNeutral434.4432429426437441443LIC HOUSING FINPositive673.45669664657680687692LTIMINDTREE LTDPositive4726.8470646854661475047754795LUPIN LTDNegative1580155915371516160316251646M&M FIN SERVICESNeutral257.95255252247262268270MAHANAGAR GAS LTPositive1422.35140513881378143214421455MAHINDRA & MAHINNegative192.45192190189195196198MARICO LTDNeutral509.3507505502512515517MARUTI SUZUKI INPositive12944.05128721279912698130461314713220MAX FINANCIAL SENegative1030.7510171002978105610801094	JUBILANT FOODWOR	Positive	440.15	439	437	434	445	448	450
L&T TECHNOLOGY SPositive5245.2520051555119528153175362LARSEN & TOUBROPositive3634.85360535763551365936843713LAURUS LABS LTDNeutral434.4432429426437441443LIC HOUSING FINPositive673.45669664657680687692LTIMINDTREE LTDPositive4726.8470646854661475047754795LUPIN LTDNegative1580155915371516160316251646M&M FIN SERVICESNeutral257.95255252247262268270MAHANAGAR GAS LTPositive1422.35140513881378143214421455MANAPPURAM FINANNegative2058.45204320292005208121052116MARICO LTDNeutral509.3507505502512515517MARUTI SUZUKI INPositive12944.05128721279912698130461314713220MAX FINANCIAL SENegative1030.7510171002978105610801094	KOTAK MAHINDRA	Positive	1842.8	1819	1794	1781	1856	1870	1894
LARSEN & TOUBROPositive3634.85360535763551365936843713LAURUS LABS LTDNeutral434.4432429426437441443LIC HOUSING FINPositive673.45669664657680687692LTIMINDTREE LTDPositive4726.8470646854661475047754795LUPIN LTDNegative1580155915371516160316251646M&M FIN SERVICESNeutral257.95255252247262268270MAHANAGAR GAS LTPositive1422.35140513881378143214421455MAHINDRA & MAHINNegative2058.45204320292005208121052116MARICO LTDNeutral509.3507505502512515517MARUTI SUZUKI INPositive12944.0512872127912698130461314713220MAX FINANCIAL SENegative1030.7510171002978105610801094	L&T FINANCE HOLD	Positive	166.8	165	163	161	168	171	172
LAURUS LABS LTDNeutral434.4432429426437441442LIC HOUSING FINPositive673.45669664657680687692LTIMINDTREE LTDPositive4726.8470646854661475047754795LUPIN LTDNegative1580155915371516160316251646M&M FIN SERVICESNeutral257.95255252247262268270MAHANAGAR GAS LTPositive1422.35140513881378143214421455MAHINDRA & MAHINNegative2058.45204320292005208121052116MARICO LTDNeutral509.3507505502512515517MARUTI SUZUKI INPositive12944.05128721279912698130461314713220MAX FINANCIAL SENegative1030.7510171002978105610801094	L&T TECHNOLOGY S	Positive	5245.2	5200	5155	5119	5281	5317	5362
LIC HOUSING FINPositive673.45669664657680687697LTIMINDTREE LTDPositive4726.8470646854661475047754798LUPIN LTDNegative1580155915371516160316251648M&M FIN SERVICESNeutral257.95255252247262268270MAHANAGAR GAS LTPositive1422.35140513881378143214421459MAHINDRA & MAHINNegative2058.45204320292005208121052116MANAPPURAM FINANPositive192.45192190189195196198MARICO LTDNeutral509.3507505502512515517MARUTI SUZUKI INPositive12944.05128721279912698130461314713220MAX FINANCIAL SENegative1030.7510171002978105610801094	LARSEN & TOUBRO	Positive	3634.85	3605	3576	3551	3659	3684	3713
LTIMINDTREE LTDPositive4726.8470646854661475047754795LUPIN LTDNegative1580155915371516160316251646M&M FIN SERVICESNeutral257.95255252247262268270MAHANAGAR GAS LTPositive1422.35140513881378143214421455MAHINDRA & MAHINNegative2058.45204320292005208121052116MANAPPURAM FINANPositive192.45192190189195196198MARICO LTDNeutral509.3507505502512515517MARUTI SUZUKI INPositive12944.05128721279912698130461314713220MAX FINANCIAL SENegative1030.7510171002978105610801094	LAURUS LABS LTD	Neutral	434.4	432	429	426	437	441	443
LUPIN LTDNegative1580155915371516160316251646M&M FIN SERVICESNeutral257.95255252247262268270MAHANAGAR GAS LTPositive1422.35140513881378143214421459MAHINDRA & MAHINNegative2058.45204320292005208121052119MANAPPURAM FINANPositive192.45192190189195196198MARICO LTDNeutral509.3507505502512515517MARUTI SUZUKI INPositive12944.05128721279912698130461314713220MAX FINANCIAL SENegative1030.7510171002978105610801094	LIC HOUSING FIN	Positive	673.45	669	664	657	680	687	692
M&M FIN SERVICES Neutral 257.95 255 252 247 262 268 270 MAHANAGAR GAS LT Positive 1422.35 1405 1388 1378 1432 1442 1455 MAHINDRA & MAHIN Negative 2058.45 2043 2029 2005 2081 2105 2115 MANAPPURAM FINAN Positive 192.45 192 190 189 195 196 198 MARICO LTD Neutral 509.3 507 505 502 512 515 517 MARUTI SUZUKI IN Positive 12944.05 12872 12799 12698 13046 13147 13220 MAX FINANCIAL SE Negative 1030.75 1017 1002 978 1056 1080 1094	LTIMINDTREE LTD	Positive	4726.8	4706	4685	4661	4750	4775	4795
MAHANAGAR GAS LTPositive1422.35140513881378143214421459MAHINDRA & MAHINNegative2058.45204320292005208121052119MANAPPURAM FINANPositive192.45192190189195196198MARICO LTDNeutral509.3507505502512515517MARUTI SUZUKI INPositive12944.05128721279912698130461314713220MAX FINANCIAL SENegative1030.7510171002978105610801094	LUPIN LTD	Negative	1580	1559	1537	1516	1603	1625	1646
MAHINDRA & MAHIN Negative 2058.45 2043 2029 2005 2081 2105 2115 MANAPPURAM FINAN Positive 192.45 192 190 189 195 196 198 MARICO LTD Neutral 509.3 507 505 502 512 515 517 MARUTI SUZUKI IN Positive 12944.05 12872 12799 12698 13046 13147 13220 MAX FINANCIAL SE Negative 1030.75 1017 1002 978 1056 1080 1094	M&M FIN SERVICES	Neutral	257.95	255	252	247	262	268	270
MANAPPURAM FINAN Positive 192.45 192 190 189 195 196 198 MARICO LTD Neutral 509.3 507 505 502 512 515 517 MARUTI SUZUKI IN Positive 12944.05 12872 12799 12698 13046 13147 13220 MAX FINANCIAL SE Negative 1030.75 1017 1002 978 1056 1080 1094	MAHANAGAR GAS LT	Positive	1422.35	1405	1388	1378	1432	1442	1459
MARICO LTD Neutral 509.3 507 505 502 512 515 517 MARUTI SUZUKI IN Positive 12944.05 12872 12799 12698 13046 13147 13220 MAX FINANCIAL SE Negative 1030.75 1017 1002 978 1056 1080 1094	MAHINDRA & MAHIN	Negative	2058.45	2043	2029	2005	2081	2105	2119
MARUTI SUZUKI IN Positive 12944.05 12872 12799 12698 13046 13147 13220 MAX FINANCIAL SE Negative 1030.75 1017 1002 978 1056 1080 1094	MANAPPURAM FINAN	Positive	192.45	192	190	189	195	196	198
MAX FINANCIAL SE Negative 1030.75 1017 1002 978 1056 1080 1094	MARICO LTD	Neutral	509.3	507	505	502	512	515	517
	MARUTI SUZUKI IN	Positive	12944.05	12872	12799	12698	13046	13147	13220
MCX INDIA I TD Negative 3839 45 3731 3622 3531 3931 4022 4131	MAX FINANCIAL SE	Negative	1030.75	1017	1002	978	1056	1080	1094
	MCX INDIA LTD	Negative	3839.45	3731	3622	3531	3931	4022	4131



Scrip Name	Trend	Close	S1	S2	S3	R1	R2	R3
METROPOLIS HEALT	Positive	1841	1799	1758	1718	1880	1920	1961
MRF LTD	Neutral	128524.5	127850	127176	126028	129673	130822	131496
MUTHOOT FINANCE	Positive	1642.9	1616	1590	1563	1669	1696	1723
SAMVARDHANA MOTH	Neutral	126.9	125	124	122	128	130	131
MPHASIS LTD	Positive	2243.5	2234	2225	2210	2258	2273	2282
NATIONAL ALUMIN	Neutral	188	184	179	176	192	195	199
NAVIN FLUORINE I	Neutral	3283.5	3235	3187	3095	3375	3467	3515
NESTLE INDIA LTD	Positive	2500.15	2480	2460	2433	2528	2556	2575
NMDC LTD	Positive	248.1	239	231	225	252	257	266
NTPC LTD	Positive	351.65	349	345	343	355	357	361
OBEROI REALTY	Positive	1460.6	1450	1438	1418	1482	1502	1514
OIL & NATURAL GA	Positive	279.35	278	275	274	282	283	286
ORACLE FINANCIAL	Neutral	7358.8	7299	7239	7139	7459	7559	7618
PAGE INDUSTRIES	Neutral	36286.25	35711	35137	34774	36648	37011	37585
PERSISTENT SYS	Negative	3466.4	3432	3398	3335	3528	3590	3624
PETRONET LNG LTD	Neutral	298.95	294	287	282	305	309	316
PI INDUSTRIES	Positive	3754.85	3710	3665	3639	3782	3809	3853
PIDILITE INDS	Positive	2950.4	2925	2901	2875	2975	3001	3025
PIRAMAL ENTERPRI	Positive	879.05	865	851	841	889	899	913
POLYCAB INDIA LT	Positive	5593.8	5520	5446	5397	5643	5692	5767
POWER FINANCE	Neutral	402.05	399	395	391	406	409	413
POWER GRID CORP	Positive	290.4	286	282	279	294	296	301
PUNJAB NATL BANK	Negative	133	132	131	131	134	135	135
PVR INOX LTD	Negative	1408.3	1397	1386	1371	1422	1436	1447
RAMCO CEMENT/THE	Neutral	810.95	808	805	800	815	819	823
RBL BANK LTD	Positive	262.25	261	259	257	265	267	270
REC LTD	Positive	439.8	435	430	424	445	450	455
RELIANCE INDS	Negative	2900.35	2887	2874	2849	2925	2950	2963
SBI CARDS & PAYM	Positive	749.45	744	737	730	759	767	773
SBI LIFE INSURAN	Negative	1460.05	1450	1439	1425	1475	1489	1501
SHREE CEMENT	Positive	24369.15	24246	24124	23948	24544	24720	24842



Scrip Name	Trend	Close	S1	S2	S3	R1	R2	R3
SHRIRAM FINANCE	Positive	2461.05	2426	2390	2363	2490	2518	2554
SIEMENS LTD	Negative	5668.95	5632	5596	5535	5729	5790	5826
SRF LTD	Positive	2619.2	2601	2581	2551	2650	2679	2699
STATE BANK IND	Positive	773.1	770	766	761	778	782	786
STEEL AUTHORITY	Positive	164.65	156	147	142	170	175	185
SUN PHARMA INDU	Neutral	1485.75	1475	1465	1451	1499	1513	1522
SUN TV NETWORK	Neutral	619.7	613	606	601	625	630	637
SYNGENE INTERNAT	Negative	694	687	678	666	708	720	728
TATA CHEMICALS	Positive	1126.85	1113	1100	1084	1142	1158	1171
TATA COMM	Neutral	1746.1	1739	1731	1722	1756	1765	1773
TATA CONSULTANCY	Neutral	3831.05	3804	3777	3730	3878	3925	3951
TATA CONSUMER PR	Negative	1110.15	1096	1083	1063	1130	1151	1164
TATA MOTORS LTD	Positive	991.65	988	984	980	996	1000	1004
TATA POWER CO	Neutral	428.3	426	424	420	431	434	436
TATA STEEL LTD	Positive	165.55	163	160	158	169	170	174
TECH MAHINDRA LT	Negative	1185.7	1176	1166	1150	1203	1218	1229
TITAN CO LTD	Negative	3609.75	3579	3547	3514	3644	3677	3709
TORRENT PHARMA	Positive	2686.45	2651	2616	2592	2710	2734	2769
TRENT LTD	Positive	4221.75	4171	4121	4084	4258	4295	4344
TVS MOTOR CO LTD	Neutral	1964.3	1947	1929	1917	1977	1989	2007
ULTRATECH CEMENT	Positive	9658.85	9571	9485	9427	9715	9773	9859
UNITED BREWERIES	Positive	2030.95	1908	1786	1717	2099	2168	2290
UNITED SPIRITS	Positive	1182.9	1168	1152	1139	1198	1212	1228
UPL LTD	Positive	498.45	494	491	486	502	507	511
VEDANTA LTD	Positive	383.45	377	371	367	388	393	399
VODAFONE IDEA LT	Neutral	13.1	12	12	11	13	14	14
VOLTAS LTD	Positive	1414.15	1401	1388	1376	1425	1436	1449
WIPRO LTD	Negative	459.9	457	455	451	463	467	469
ZEE ENTERTAINMEN	Negative	140.1	137	136	132	143	146	148
ZYDUS LIFESCIENC	Negative	933.5	913	892	869	958	980	1002

Momentum Picks: Strategy Follow up



Duration: Intraday

Date	Scrip	Idirect Code	Strategy	Recommended Price	Targets	SL	Gain/Loss %	Comment
24-Apr-24	Nifty (Current Month Future)	NIFTY	Buy	22345-22378	22411/22463.0	22309.00	-	No trade
24-Apr-24	Tata Motors	TATMOT	Buy	986-988	998.00	981.70	-	No trade
23-Apr-24	Canara Bank	CANBAN	Buy	602-603	609.00	598.80	-0.90	Stoploss triggered

Duration: Cash Positional

Date	Scrip	Idirect Cod(S	Strategy	Recommended Price	Targets	SL	_Gain/Loss	% Comment
22-Apr-24	Union Bank	UNIBAN	Buy	146	157.00	138.50	4.00	Book 50% at 151.80
22-Apr-24	Whirlpool	WHIIND	Buy	1500	1630.00	1429.00	5.20	Book 50% at 1578.00
16-Apr-24	Bharat Dynamics	BHADYN	Buy	1802	1970.00	1715.00	8.50	Book at 1955.00
23-Apr-24	MOIL	MOIL	Buy	363	393.00	342.00	7.30	Book at 389.50
24-Apr-24	Chambal Fertiliser	CHAFER	Buy	393	424.00	374.00	3.30	Book 50% at 406.00

Gladiators Stocks: Open Recommendations



Date	Scrip Name	CMP	Strategy	Recommendations Price	Target	Stoploss	Time Frame
24-Apr-24	Jindal Steel&power	935	Buy	895-924	1050	848	3 Months
15-Apr-24	NTPC	352	Buy	360-366	408	342	3 Months
10-Apr-24	Oil India	608	Buy	630-642	730	580	3 Months
2-Apr-24	Reliance Industries	2901	Buy	2920-2958	3270	2790	3 Months
28-Mar-24	State Bank of India	772	Buy	738-748	838	698	3 Months
7-Mar-24	TCS	3834	Buy	4040-4088	4495	3795	3 Months
1-Mar-24	V-guard	343	Buy	328-336	382	307	3 Months
19-Feb-24	Delhivery	448	Buy	464-474	540	410	3 Months

All the recommedations are in Cash segment

Back to Top

Forthcoming Economic Event Calendar

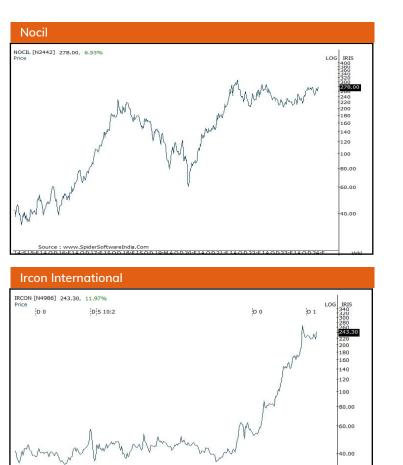


Date	Event	Date	Event
US		China	
25-Apr	GDP Annualized QoQ	27-Apr	Industrial Profits YoY
26-Apr	PCE Deflator MoM	28-Apr	Manufacturing PMI
30-Apr	Conf. Board Consumer Confidence	28-Apr	Non-manufacturing PMI
30-Apr	Conf. Board Present Situation	28-Apr	Composite PMI
India		UK	
30-Apr	Eight Infrastructure Industries	26-Apr	GfK Consumer Confidence
		30-Apr	Net Consumer Credit
		30-Apr	Lloyds Business Barometer

Back to Top

Price history of last three years









8:5D 19:J A M J J A S O N 20:J M A J J A S O N D 21:J A M J A S O N D 22:F A J J A S O N D 23:J A M J J A S O D 24:J A

Source : www.SpiderSoftwareIndia.Com

Product Guidelines...



- In case of intraday stock recommendations, execute the trade within +/- 0.25% of the recommended range provided in the report. The stock recommendation has to be execute after the first 5 minutes of trade and only up to 11:00 am. In case of Nifty future execute after the first 5 minutes of trade and up to 03:00 pm
- In case of positional recommendations, execute the recommendations in the range provided in the report
- Once the recommendation is executed, it is advisable to maintain strict stop loss as provided in the report. For positional recommendation maintain stop loss on daily closing basis
- We adapt a trading strategy of booking 50% profit when the position is in profit by 4-5% and trail stop loss on remaining position to the entry point (In case of positional stock recommendations)
- In case of intra day Nifty futures recommendation, once recommendation is activated, consider booking 50% profit near 1st Target (tolerance of 3 points) and trail stop loss to cost for remaining positions
- If the recommended intra day stock hits the target price before getting activated, then it is considered not initiated
- The Intra day recommendations are valid only for the day and should be squared off by 15:10 hrs. The positional
 recommendations are valid only for the prescribed period and are to be squared off at the end of mentioned period
 unless communicated otherwise through separate mail or on i-click to gain page
- Only stocks in derivatives segment have been considered for intra day recommendations
- Medium to long-term prospects of a stock does not have any bearing on the intra day view

Trading portfolio allocation

- It is recommended to spread out the trading corpus in a proportionate manner between the various technical research products
- Please avoid allocating the entire trading corpus to a single stock or a single product segment
- Within each product segment it is advisable to allocate equal amount to each recommendation
- For example: The 'Momentum Pick' product carries 2 to 4 intraday recommendations. It is advisable to allocate equal amount to each recommendation

Recommended product wise trading portfolio allocation

-



Product		ations Max allocation In 1 Stock	Number of Calls	Return Objective	Duration
Momentum Picks Intraday	s- 10%	30-50%	2 Stocks	1-2%	Intraday
Momentum Picks Positional	s- 25%	8-10%	8-10 Per Month	5-8%	14 Days
Gladiator Stocks	35%	10-13%	Opportunity Based	15-20%	6 Months
Yearly Technical	25%	12-15%	7-9 Per Year	20-30%	1 Year
Cash	5%				
	100%				

Candlesticks Glossary



Candlestick patterns describe the market sentiment for the specified period. Some of the formations suggest reversal of sentiment (trend) and, therefore, are important for a chart reader. By themselves, the patterns do not carry any price target but only an indication of change in market behaviour. More importance needs to be given to the placement of the pattern within larger trend

Morning Star: Potential bottom reversal pattern made of three candle lines. The first sizeable black candle reflects a market in which the bears are in complete charge. The next candle line--the small real body--shows a slight diminution of the bearish force. The white candle that makes up the last part of the morning star visually displays the bulls are gaining the upper hand. Lowest low amongst three candles becomes technical support

Bullish Engulfing Line: A potential bottom reversal pattern. This pattern typically appears at the culmination of a decline or downtrend. The market falls, and a black candle forms (ideally a small black candle). Next, a white real body wraps around the prior session's black body. Low of the pattern becomes short term support for prices

Piercing Line: Potential bottom reversal pattern. A black body forms in the downtrend. The market continues moving south on the next session's open but that session culminates in a white real body that closes (e.g. pierces) than half way or more into the prior black body. Lowest low between two candles is referred to as technical support for prices

Hammer: A candlestick line which, during a downtrend, has a very long lower shadow and small real body (black or white) at the top end of the session's range. There should be no, or a very small, upper shadow. Pattern suggests buying support during declines and needs confirmation in terms of sustainability of prices above head of the Hammer in following session

Evening Star: Potential Top reversal pattern made of three candle lines. Comparable with a traffic signal. First white candle reflects a market in bullish trend. The next candle line--the small real body—warns waning momentum. The black candle that completes the evening star visually exhibits that prior up trend has stopped or reversed

Bearish Engulfing Line: Potential top reversal signal. This two candlestick pattern emerges during a rally. A black candle real body wraps around a white real body (classically a small white candle) Highest high between two candles becomes resistance level for prices for future reference

Dark Cloud cover: A dark cloud cover forms a top reversal pattern. The first session should be a strong, white real body. The second session's price opens over the prior session's high (or above the prior session's close). By the end of the second session, it closes near the low of the session and should fall well into the prior session's white body. Pattern suggests that market has a poor chance of rising immediately

Shooting Star: A single candlestick line during a rally in which there is a small real body (white or black) at the bottom end of the session's range and a very long upper shadow. The candle line should also have little or no lower shadow. Pattern suggest the trouble for prices overhead

Continuation Patterns: Other than widely known Candlestick reversal patterns discussed above, there are numerous patterns mentioned in literature on Candlestick which describe the continuation of existing sentiments i.e. bullish or bearish. We have refrained from mentioning names of these patterns to avoid confusion. However, the remark Continuation Pattern refers to bullish or bearish candlestick patterns which suggest continuation of existing trend





Pankaj Pandey

Head – Research

pankaj.pandey@icicisecurities.com

ICICI Direct Research Desk, ICICI Securities Limited, Third Floor, Brillanto House, Road No 13, MIDC, Andheri (East) Mumbai – 400 093 research@icicidirect.com

Disclaimer



We/l,DharmeshShah,NitinKunte,NinadTamhanekar,VinayakParmarResearchAnalysts,authors and the names subscribed to this report,hereby certify that all of the views expressed in this research report accurately reflect our views about the subject issuer(s) or securities. We also certify that no part of our compensation was ,is ,or will be directly or indirectly related to the specific recommendation(s) or view(s) in this report. Analysts are not registered as research analysts by FINRA and are not associated persons of the ICICISecurities Inc. It is also confirmed that above mentioned Analysts of this report have not receive dany compensation from the companies mentioned in the report in the preceding twelve months and do not serve as an officer,direct or or employee of the companies mentioned in the report.

Terms & conditions and other disclosures:

ICICI Securities Limited (ICICI Securities) is a full-service, integrated investment banking and is, inter alia, engaged in the business of stock brokering and distribution of financial products.

ICICI Securities is Sebi registered stock broker, merchant banker, investment adviser, portfolio manager and Research Analyst. ICICI Securities is registered with Insurance Regulatory Development Authority of India Limited (IRDAI) as a composite corporate agent and with PFRDA as a Point of Presence. ICICI Securities Limited Research Analyst SEBI Registration Number – INH00000990. ICICI Securities Limited SEBI Registration is INZ00183631 for stock broker. Registered Office Address: ICICI Venture House, Appasaheb Marathe Marg, Prabhadevi, Mumbai - 400 025. CIN: L67120MH1995PLC086241, Tel: (91 22) 6807 7100. ICICI Securities is a subsidiary of ICICI Bank which is India's largest private sector bank and has its various subsidiaries engaged in businesses of housing finance, asset management, life insurance, venture capital fund management, etc. ("associates"), the details in respect of which are available on www.icicibank.com. Investments in securities market are subject to market risks. Read all the related documents carefully before investing.

Registration granted by Sebi and certification from NISM in no way guarantee performance of the intermediary or provide any assurance of returns to investors. None of the research recommendations promise or guarantee any assured, minimum or risk-free return to the investors.

Name of the Compliance officer (Research Analyst): Mr. Atul Agrawal

Contact number: 022-40701000 E-mail Address: complianceofficer@icicisecurities.com

For any queries or grievances: Mr. Prabodh Avadhoot Email address: headservicequality@icicidirect.com Contact Number: 18601231122

Recommendation in reports based on technical and derivative analysis centre on studying charts of a stock's price movement, outstanding positions, trading volume etc as opposed to focusing on a company's fundamentals and, as such, may not match with the recommendation in fundamental reports. Investors may visit icicidirect.com to view the Fundamental and Technical Research Reports. Our proprietary trading and investment businesses may make investment decisions that are inconsistent with the recommendations expressed herein.

ICICI Securities Limited has two independent equity research groups: Institutional Research and Retail Research. This report has been prepared by the Retail Research. The views and opinions expressed in this document may or may not match or may be contrary with the views, estimates, rating, target price of the Institutional Research.

The information and opinions in this report have been prepared by ICICI Securities and are subject to change without any notice. The report and information contained herein is strictly confidential and meant solely for the selected recipient and may not be altered in any way, transmitted to, copied or distributed, in part or in whole, to any other person or to the media or reproduced in any form, without prior written consent of ICICI Securities. While we would endeavour to update the information herein on a reasonable basis, ICICI Securities is under no obligation to update or keep the information current. Also, there may be regulatory, compliance or other reasons that may prevent ICICI Securities from doing so. Non-rated securities that rating on a particular security has been suspended temporarily and such suspension is in compliance with applicable regulations and/or ICICI Securities policies, in circumstances where ICICI Securities might be acting in an advisory capacity to this company, or in certain other circumstances.

This report is based on information obtained from public sources and sources believed to be reliable, but no independent verification has been made nor is its accuracy or completeness guaranteed. This report and information herein is solely for informational purpose and shall not be used or considered as an offer document or solicitation of offer to buy or sell or subscribe for securities or other financial instruments. Though disseminated to all the customers simultaneously, not all customers may receive this report at the same time. ICICI Securities will not treat recipients as customers by virtue of their receiving this report. Nothing in this report constitutes investment, legal, accounting and tax advice or a representation that any investment or strategy is suitable or appropriate to your specific circumstances. The securities discussed and opinions expressed in this report may not be suitable for all investors, who must make their own investment decisions, based on their own investment objectives, financial positions and needs of specific recipient. This may not be taken in substitution for the exercise of independent judgment by any recipient. The recipient should independently evaluate the investment risks. The value and return on investment may vary because of changes in interest rates, foreign exchange rates or any other reason. ICICI Securities accepts no liabilities whatsoever for any loss or damage of any kind arising out of the use of this report. Past performance is not necessarily a guide to future performance. Investors are advised to see Risk Disclosure Document to understand the risks associated before investing in the securities markets. Actual results may differ materially from those set forth in projections. Forward-looking statements are not predictions and may be subject to change without notice.

ICICI Securities or its associates might have managed or co-managed public offering of securities for the subject company or might have been mandated by the subject company for any other assignment in the past twelve months.

ICICI Securities or its associates might have received any compensation from the companies mentioned in the report during the period preceding twelve months from the date of this report for services in respect of managing or co-managing public offerings, corporate finance, investment banking, brokerage services or other advisory service in a merger or specific transaction.

ICICI Securities or its associates might have received any compensation for products or services other than investment banking or merchant banking or brokerage services from the companies mentioned in the report in the past twelve months.

ICICI Securities encourages independence in research report preparation and strives to minimize conflict in preparation of research report. ICICI Securities or its associates or its analysts did not receive any compensation or other benefits from the companies mentioned in the report or third party in connection with preparation of the research report. Accordingly, neither ICICI Securities nor Research Analysts and their relatives have any material conflict of interest at the time of publication of this report.

Compensation of our Research Analysts is not based on any specific merchant banking, investment banking or brokerage service transactions. ICICI Securities or its subsidiaries collectively or Research Analysts or their relatives do not own 1% or more of the equity securities of the Company mentioned in the report as of the last day of the month preceding the publication of the research report.

Since associates of ICICI Securities and ICICI Securities as a entity are engaged in various financial service businesses, they might have financial interests or actual/ beneficial ownership of one percent or more or other material conflict of interest various companies including the subject company/companies mentioned in this report.

ICICI Securities may have issued other reports that are inconsistent with and reach different conclusion from the information presented in this report. Neither the Research Analysts nor ICICI Securities have been engaged in market making activity for the companies mentioned in the report.

We submit that no material disciplinary action has been taken on ICICI Securities by any Regulatory Authority impacting Equity Research Analysis activities.

This report is not directed or intended for distribution to, or use by, any person or entity who is a citizen or resident of or located in any locality, state, country or other jurisdiction, where such distribution, publication, availability or use would be contrary to law, regulation or which would subject ICICI Securities and affiliates to any registration or licensing requirement within such jurisdiction. The securities described herein may or may not be eligible for sale in all jurisdictions or to certain category of investors. Persons in whose possession this document may come are required to inform themselves of and to observe such restriction.